


Ecophon Solo™ Rectangle

Solo Rectangle is a free hanging unit, offering high level design possibilities. Three different suspension systems offer opportunities to create several layers and angles. Suitable when the room volume should be maintained or when it's not possible to install a wall-to-wall ceiling.



SYSTEM RANGE

Size, mm	1800×1200	2400x600	2400x1200	3000×1200
	1600x1200	2400x000	2400x1200	3000x1200
Special	•	•	•	•
Thickness (THK)	40	40	40	40
Inst. Diagr.	M404, M506	M405	M406, M407, M506	M408







Solo panel



Suspension with Connect Adjustable wire hanger and Connect Absorber



Suspension with Connect Absorber bracket and Connect Absorber anchor



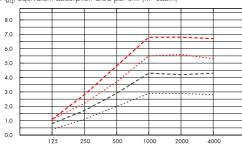
Acoustic

The values in the diagram refer to a single unit. If the units are arranged in a cluster with distances between units less than 0,5 meters, the Aeq per unit will be slightly reduced.

Sound Absorption:

Test results according to EN ISO 354.

A_{ea}, Equivalent absorption area per unit (m² sabin)



Frequency Hz

- ···· Solo Rectangle 2400x1200, 1000 mm o.d.s.
- --- Solo Rectangle 1800x1200, 1000 mm o.d.s.
- ···· Solo Rectangle 2400x600, 1000 mm o.d.s.
- --- Solo Rectangle 3000x1200, 1000 mm o.d.s.

	THK	o.d.s. mm	A _{eq} , Equivalent absorption area per unit (m² sabin)					
	mm	0.d.s. IIIIII	125 Hz	250 Hz	500 Hz	1000 Hz	2000 Hz	4000 Hz
2400×1200	40	200	1.3	2.8	3.5	4.1	4.1	3.9
2400×1200	40	400	1.2	2.4	3.3	4.7	4.9	4.7
2400×1200	40	1000	1.1	2.2	3. <i>7</i>	5.5	5.6	5.3
1800×1200	40	200	0.6	2.0	2.9	3.4	3.3	3.1
1800×1200	40	400	0.8	1.9	2.6	3. <i>7</i>	3. <i>7</i>	3.6
1800x1200	40	1000	0.8	1 <i>.7</i>	2.9	4.3	4.2	4.3
2400x600	40	200	0.5	1.4	2.0	2.4	2.3	2.3
2400x600	40	400	0.4	1.2	1.8	2.6	2.7	2.7
2400x600	40	1000	0.4	1.1	2.0	2.9	2.9	2.8
3000×1200	40	200	1.1	3.3	4.4	5.1	5.1	5.0
3000x1200	40	400	1.2	3.0	4.2	5.8	5.8	5. <i>7</i>
3000x1200	40	1000	1.1	2.8	4.8	6.8	6.8	6.7



Indoor Air Quality

Certificate / Label		Plant
Eurofins Indoor Air Comfort®	IAC	IAC Gold
French VOC	А	A+
Finnish M1	•	•









Environmental Footprint

Kg CO₂ equiv/m²				
Solo Rectangle	9,12 (Solo Family EPD in conformity with ISO 14025 / EN 15804)			
Solo Rectangle/Plant	5,32 (Solo Rectangle /Plant EPD in conformity with ISO 14025 / EN 15804)			



Circularity

Minimum post-consumer recycled content	57%
Recyclability	Fully recyclable



Fire safety

Country	Standard	Class	The glass wool core of the tiles is tested and classifie
Europe	EN 13501-1	A2-s1,d0	non-combustible according to EN ISO 1182.



Humidity Resistance

Product		According to EN 13964:2014
Standard	Class C, RH 95% and 30°C	
Plant	Class A, RH 70% and 25°C	



Visual appearance

White Frost, nearest NCS colour sample S 0500-N, 85% light reflectance. Gloss < 1.



Cleanability

Daily dusting and vacuum cleaning. Weekly wet wiping.



Accessibility

The tiles are demountable.



Installation

Installed according to installation diagrams, installation guides and drawing aid. For information regarding minimum overall depth of system see quantity specification.



System weight

Approximately 6,5-14,5 kg.



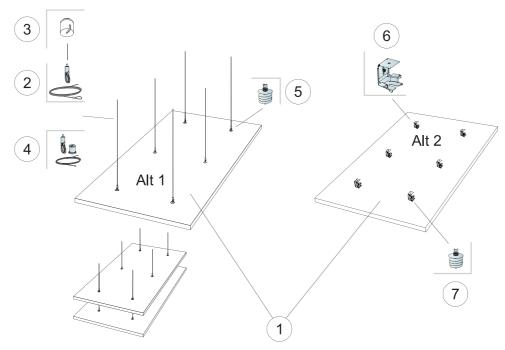
Mechanical properties

The tile can take both point loads and distributed loads. See Functional demands, Mechanical properties at www.ecophon.com.

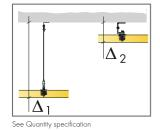
CE



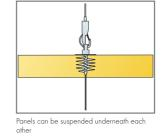
Ecophon ceiling systems are CE marked according to the European harmonized standard EN 13964:2014. CE marked construction products are covered by a Declaration of Performance (DOP) which enables customers and users to easily compare performance of products available on the European market.

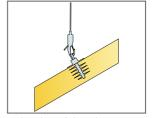


		Size, mm
		1800×1200
1	Solo Rectangle	2,16m²/panel
2	Connect Adjustable wire hanger (Alt 1)	6/panel
3	Connect Covering cup (Alt 1, Optional)	6/panel
4	Connect Adjustable wire kit (Alt 1, Optional)	6/panel
5	Connect Absorber anchor (Alt 1)	6/panel
5	Connect Absorber bracket (Alt 2)	6/panel
7	Connect Absorber anchor (Alt 2)	6/panel
	Δ Min. overall depth of system: Δ 1 140 mm $/$ Δ 2 90 mm	



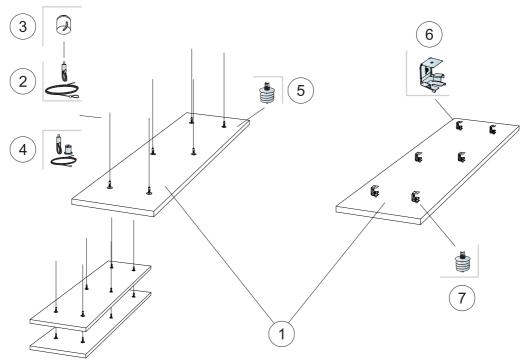




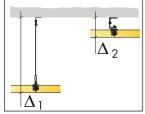


Two types of Adjustable wire solutions

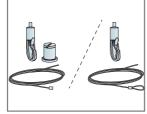
Panels can be installed in angles



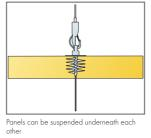
		Size, mm
		2400×600
1	Solo Rectangle	1,44m²/panel
2	Connect Adjustable wire hanger (Alt 1)	6/panel
3	Connect Covering cup (Alt 1, Optional)	6/panel
1	Connect Adjustable wire kit (Alt 1, Optional)	6/panel
5	Connect Absorber anchor (Alt 1)	6/panel
5	Connect Absorber bracket (All 2)	6/panel
7	Connect Absorber anchor (Alt 2)	6/panel
	Δ Min. overall depth of system: Δ 1 140 mm $/$ Δ 2 90 mm	

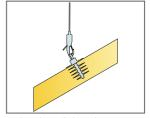




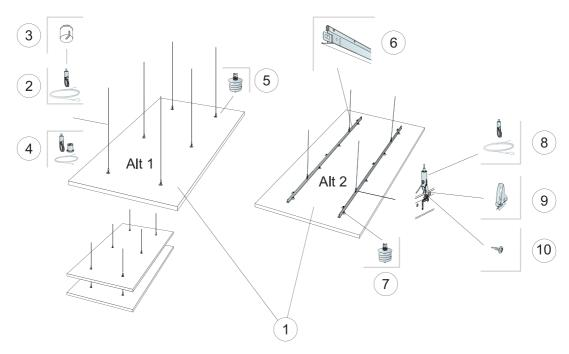


Two types of Adjustable wire solutions

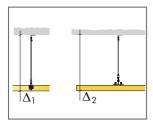




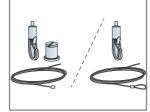
Panels can be installed in angles



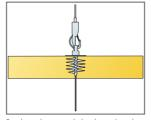
		Size, mm
		2400×1200
1	Solo Rectangle	2,88m²/panel
2	Connect Adjustable wire hanger (Alt 1)	6/panel
3	Connect Covering cup (Alt 1, Optional)	6/panel
1	Connect Adjustable wire kit (Alt 1, Optional)	6/panel
5	Connect Absorber anchor (Alt 1)	6/panel
>	Connect T24 Main runner [Alt 2]	2/panel
7	Connect Absorber anchor (Alt 2)	14/panel
3	Connect Adjustable wire hanger (Alt 2)	4/panel
>	Connect Hanger Clip (Alt 2)	4/panel
0	Connect Installation screw BR (Alt 2)	4/panel
	Δ Min. overall depth of system: Δ 1 140 mm / Δ 2 200 mm	



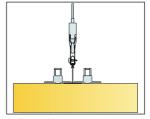




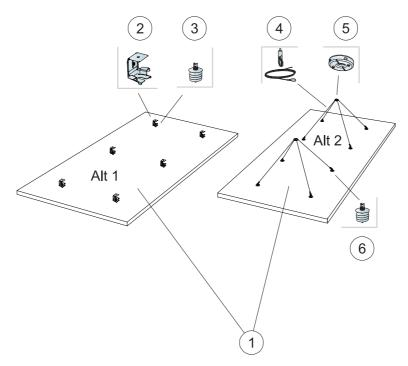
Two types of Adjustable wire solutions



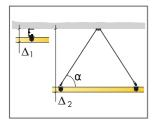
Panels can be suspended underneath each other



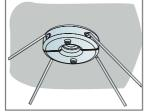
Installation with T24 Main runner



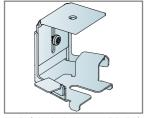
		Size, mm
		2400×1200
1	Solo Rectangle	2,88m²/panel
2	Connect Absorber bracket (Alt 1)	6/panel
}	Connect Absorber anchor (Alt 1)	6/panel
ı	Connect Adjustable wire hanger (Alt 2)	4/panel
j	Connect One-point fixing (Alt 2)	2/panel
)	Connect Absorber anchor (Alt 2)	8/panel
	Δ Min. overall depth of system: Δ 1 90 mm / Δ 2 500 mm	



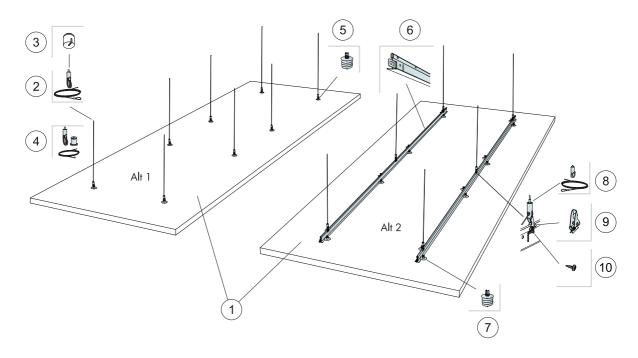
See Quantity specification



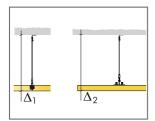
Detail of One-point fixing



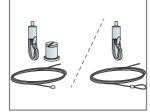
Details of Absorber bracket. Overall depth of system between 90-130mm



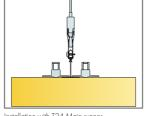
		Size, mm
		3000×1200
	Solo Rectangle	3,6m²/panel
2	Connect Adjustable wire hanger (Alt 1)	8/panel
3	Connect Covering cup (Alt 1, Optional)	8/panel
1	Connect Adjustable wire kit (Alt 1, Optional)	8/panel
	Connect Absorber anchor (Alt 1)	8/panel
)	Connect T24 Main runner (Alt 2)	2/panel
	Connect Absorber anchor (Alt 2)	16/panel
	Connect Adjustable wire hanger (Alt 2)	6/panel
>	Connect Hanger Clip (Alt 2)	6/panel
0	Connect Installation screw BR (Alt 2)	6/panel
	Δ Min. overall depth of system: $\Delta 1$ 140 mm / $\Delta 2$ 200 mm	



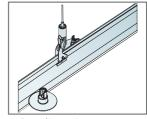




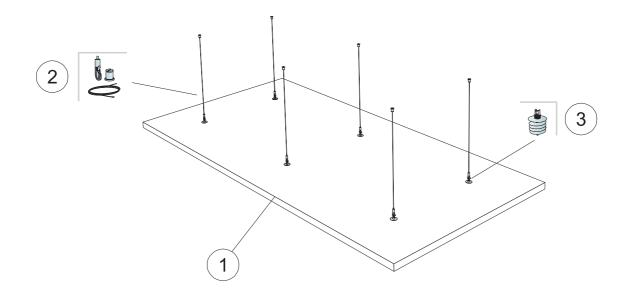
Two types of Adjustable wire solutions



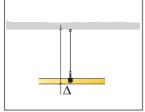
Installation with T24 Main runner




Installation of hanger clips




		Size, mm	
		1800×1200	2400×1200
1		2,16m²/panel	2,88m²/panel
2	Connect Adjustable wire kit (included)	-	-
3	Connect Absorber anchor (included)	-	-
	Δ Min, overall depth of system: Δ 140 mm	-	-
	To install Connect Aborber Anchor, use Connect Absorber Anchor Bit.	-	-



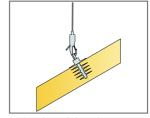
See Quantity specification



Suspension with absorber anchor, format 2400 x 1200



Suspension with absorber anchor, format 1800 x 1200



Panels can be installed in angles